

2024 RAM 1500





## TABLE OF CONTENTS

| INTERIOR                        | 4  |
|---------------------------------|----|
| UCONNECT®                       | 5  |
| RAM CONNECT <sup>1*</sup>       | 6  |
| HEADS-UP DISPLAY (HUD)          | 7  |
| CAPABILITY                      | 8  |
| TOWING                          | 9  |
| ENGINES                         | 13 |
| DRIVER ASSIST TECHNOLOGY        | 14 |
| SAFETY/SECURITY AND STRENGTH    | 15 |
| BED STORAGE SOLUTIONS           | 16 |
| RAMBOX® CARGO MANAGEMENT SYSTEM | 18 |
| TRADESMAN®                      | 19 |
| BIG HORN®                       | 21 |
| SPORT                           | 23 |
| REBEL®                          | 26 |
| LARAMIE <sup>®</sup>            | 28 |
| LIMITED LONGHORN™               |    |
| LIMITED                         | 32 |
| TRX                             | 35 |
| COLOURS/CONFIGURATIONS          | 37 |
| SPECIFICATIONS                  |    |
| DISCLOSURES                     |    |
|                                 |    |

\*A note about this catalogue: all disclaimers and disclosures can be found on the last page.

# INSPIRED BY AUTHENTIC MATERIALS FIRST CLASS ON FOUR WHEELS ----**POWER STATION AIR FILTRATION SYSTEM** 12-INCH DIGITAL INSTRUMENT CLUSTER CLASS-EXCLUSIVE IN-FLOOR STORAGE<sup>3</sup> Available in-floor covered storage bins can Breathe cleaner and fresher air, thanks to the Charge up to five phones in the available The cluster provides enhanced standard standard air filtration system. This system filters reconfigurable centre console. This storage space gauges, available full-screen navigation<sup>2</sup> accommodate a 10-cm (4-inch) drop hitch. has enough room for a 15-inch laptop and a bin for hanging file folders, plus Type-C USB charging ports. 95 percent of air particulates, such as dust, smoke, droplets and aerosols, for a cleaner cabin. in the cluster and the ability to select They also feature a 38-cm (15-inch) moulded-in ruler, two rear-seat tie-downs and removable liners illumination colour for a more custom feel. for easy cleaning. LIMITED INTERIOR SHOWN IN INDIGO/SEA SALT PREMIUM LEATHER INCLUDED WITH ELITE PACKAGE INTERIOR 4

#### THE UCONNECT® 5 SYSTEM

OFFERS A HOST OF CONNECTED SERVICES AND FEATURES FOR EASE OF USE FOR BOTH NOVICE AND EXPERT USERS ALIKE.

**UCONNECT 5 NAV<sup>2</sup> RADIO** is available to keep you informed and entertained. Its large, full-colour, 12-inch touchscreen integrates with your iPhone through Apple CarPlay<sup>4</sup> and your smartphone with Android Auto.<sup>TM4</sup> The available 4G LTE WiFi Hotspot<sup>5</sup> allows you to connect up to eight devices.

With Amazon Alexa Built-In<sup>6</sup> for the Uconnect 5 radio in your vehicle, you can have the convenience of the Alexa features you enjoy at home, now on the go.

> **CONNECTED TRAFFIC AND TRAVEL SERVICES**<sup>1</sup> Thanks to the ability to predict traffic, formulate better routes and provide more accurate arrival times, Uconnect Navigation Package provides the most up-todate traffic and travel information. Uconnect's Advanced Connectivity services—including Traffic, Parking, Fuel and Weather provide drivers with reliable, timely information to get them where they are going. Subscription to Ram Connect<sup>1</sup> is needed.

(((Siriusxmi)) 360L SIRIUSXM WITH 360L7 makes it easier than ever to find and enjoy listening to over 200 channels and 10,000 hours of on-demand content. A six-month trial is included with your Ram 1500.



APPLE CARPLAY<sup>4</sup> makes wireless in-vehicle iPhone use easier and safer. Your call: use the touchscreen or Siri voice commands? Available.



**ANDROID AUTO™** Wirelessly connect your Android™ phone to access your favourite maps, media, and messaging apps like Google Maps and YouTube Music on your car display. Available.

OFF-ROAD PAGES provides real-time vehicle information while operating on offroad positions. Information includes ride height, transfer case, pitch and roll, and more. Available.

TRAILER-TOW PAGES The enhancements to the camera system on Ram 1500 allow access to multiple exterior vehicle view modes that include behind-the-trailer view and blind-spot view. Available.





# RAM 1500 KEEPING YOU IN TOUCH AND CONNECTED Nav XXXX

#### **EVOLVE YOUR CONNECTIONS**

This is user-friendly technology that delivers premium levels of entertainment, communication, comfort and convenience. Ram 1500 offers a wealth of technologies that do it all. Among them are the latest generation of the Award-Winning Uconnect® systems, built-in cellular connectivity, and personalized settings for available features like heated/ventilated seats, Keyless Enter 'n Go™ and much, much more.

#### RAM CONNECT<sup>1</sup>

Drive worry-free with Ram Connect—a premium suite of safety and convenience services that can be accessed in your vehicle or through the Ram Connect App. Includes a three-month trial. Available with Uconnect 5 multimedia centres.

Ram Connect features include:

- · SOS Call9
- Roadside Assistance Call<sup>10</sup>
- Lock/Unlock Your Car<sup>™</sup>
- Start Your Car<sup>11</sup>
- Remote Horn and Lights<sup>11</sup>
- Vehicle Finder11
- Send & Go12
- Theft Alarm Notification<sup>13</sup>
- Stolen Vehicle Assistance<sup>14</sup>
- Family Drive Alerts<sup>15</sup>



# ALWAYS KEEP YOUR EYES ON THE ROAD

This is where safety and technology intersect. The fully customizable Heads-Up Display (HUD) projects important stats like km/h, incoming calls and turn-by-turn navigation<sup>2</sup> directly on the windshield. Available.



# THE AUTHORITY ON WORK AND PLAY

AND THE MILES IN BETWEEN











#### **ACTIVE-LEVEL™ FOUR-CORNER AIR SUSPENSION SYSTEM**

When equipped with the Active-Level Four-Corner Air Suspension System, the Ram 1500 can automatically or manually adjust ride height to optimize performance—with a lower ride height at highway speeds to increase aerodynamics and a higher ride height to increase ground clearance on the trail.















#### 3.6L PENTASTAR™ V6 ENGINE **WITH eTORQUE**

# 305 HP | 269 LB-FT

7,710-LB (3,497-KG) **MAX TOWING** 



#### **ROBUST POWER AND EXCEPTIONAL V6 FUEL ECONOMY**

The facts: a high 10.2:1 compression ratio. High torque—including a supplemental 90 lb-ft of eTorque—and over a broad rpm range: nearly 90 percent of peak torque is available from 1,800 to 6,400 rpm. eTorque utilizes a belt-starter generator system, a 48-volt lithium-ion battery, regenerative braking and electronic power boost. Standard on Tradesman® and Big Horn.®

5.7L HEMI® V8 ENGINE

# 395 HP | 410 LB-FT

12,750-LB (5,783-KG) **MAX TOWING** 



#### **DESIGNED TO PERFORM**

Few engines are as legendary as the HEMI V8. This iconic powerplant incorporates Variable Valve Timing (VVT) and a Multi-Displacement System (MDS)/FuelSaver Technology for max fuel efficiencies.

#### ADD THE AVAILABLE eTOROUE TECHNOLOGY WITH A SUPPLEMENTAL 130 LB-FT OF TORQUE

More than just torque, eTorque works with the standard MDS/FuelSaver Technology to deliver excellent V8 4x4 fuel economy and a V8 driving range of up to 848 km (527 mi). The eTorque electric motor creates a mild-hybrid system to help refine Stop/Start capability; it also creates a generator for the regenerative braking, converting kinetic energy to recharge the battery system.

**6.2L SUPERCHARGED HEMI V8 ENGINE** 

# 702 HP | 650 LB-FT | 4.5 SEC

8,100-LB (3,674-KG) **MAX TOWING** 



# THE MOST POWERFUL FACTORY-INSTALLED ENGINE EVER IN A HALF-TONNE TRUCK<sup>3</sup>

Only available on the Ram 1500 TRX, the legendary 6.2L Supercharged HEMI V8 engine ensures this monster can charge from 0-60 mph in just 4.5 seconds. The supercharger provides near-instantaneous torque, has a maximum speed of 14,600 rpm and is engineered to withstand 1,595 psi—or the equivalent of nearly 9,072 kg (20,000 lb) of force.

#### LIKE A DOME OF PROTECTION

# DRIVER-ASSISTED SAFETY FEATURES

#### TRAILER SWAY CONTROL (TSC)

Sensors in the vehicle recognize an excessively swaying trailer and will take the appropriate actions to attempt to stop the sway. The system will activate automatically once excessive trailer movement is recognized.

#### **BLIND-SPOT MONITORING (BSM)** WITH REAR CROSS-PATH AND TRAILER DETECTION<sup>18</sup>

This available system scans the blind-spot zones beside and behind the vehicle to help ensure trailer safety during manoeuvring while automatically sensing and accounting for the length of the trailer.



#### Properly secure all cargo. Always tow within the vehicle's capacity.

#### LANE DEPARTURE WARNING PLUS<sup>18</sup>

To prevent drifting, the available Lane Departure Warning Plus System keeps you in your lane by warning you visually and adjusting your steering when the system detects lane drift.

#### **SELEC-SPEED® CONTROL**

Standard with the 8-speed automatic transmission, the system manages vehicle speed in 4-LO while traversing off-road terrain without requiring throttle or brake input, allowing the driver to focus on steering. A button on the dash can be adjusted from 0.9-8.0 km/h (0.6-5.0 mph) by using the AutoStick shift control or steering wheel-mounted paddle shifters.

#### ADAPTIVE CRUISE CONTROL WITH STOP (ACC STOP)18

Maintains a driver-selected set distance from vehicles in the lane ahead. When slower traffic is detected, Ram 1500 automatically adjusts its speed all the way down to 0 km/h, even with a trailer attached. Available.

#### FORWARD COLLISION WARNING (FCW) WITH ACTIVE BRAKING<sup>18</sup>

Notifies the driver when the vehicle gets too close to a preceding vehicle. If the driver isn't braking enough, Pedestrian Automatic Emergency Braking<sup>19</sup> automatically takes over, dramatically increasing braking when over 50 km/h (31 mph) and even helping to come to a full stop under 50 km/h (31 mph). The system also works with attached trailers and will engage the trailer brakes. Available.

#### PEDESTRIAN AUTOMATIC **EMERGENCY BRAKING (PAEB)**19

This smart system uses information from forward sensors to detect a pedestrian in the vehicle's path. If a collision with a pedestrian appears imminent, PAEB will help provide automatic braking if the driver has not acted to avoid a crash.



#### **GUIDED PARKING**

Parallel and Perpendicular Park Assist<sup>18</sup> provides active guidance when parking. The guidance system directs you to engage the gear position, brake and accelerator while it automatically controls steering. Available.

Learn more at RAMTRUCK.CA

#### AIR BAG<sup>20</sup> TECHNOLOGY

Occupants are protected with advanced multistage front air bags, supplemental front-seat sidemounted air bags and side-curtain air bags.

#### **ELECTRONIC PARKING BRAKE**

Multifunctional, it features five operational modes, including Safe Mode and Drive-Away Release.

#### **MASSIVE BRAKES**


Front and back, Ram 1500 standard rotors measure up—and they're the Largest Brakes in the Class: nearly 378 mm (15 in) in diameter.3

#### SIDE-IMPACT DOOR BEAMS

Built into every Ram 1500, they reinforce protection against side impacts.

#### CAPABILITY BEGINS WITH

## PRECISION ENGINEERING



Learn more at RAMTRUCK.CA

#### **CLASS-EXCLUSIVE AIR SUSPENSION TECHNOLOGY**<sup>3</sup>

The Active-Level<sup>™</sup> Four-Corner Air Suspension System is ideal for towing and features the bed-lowering Hitch Assist. Available.

#### **SMART FRONT AND REAR SUSPENSION**

What works: a heavy-duty front stabilizer bar and standard link coil rear suspension.

#### **TOUGH STEEL FRAME**

The frame takes the concept of durability to extremes. 98 percent of the steel used in the frame is high-strength steel.

#### **UNIQUE SUSPENSION**

The five-link, progressive-rate coil spring rear suspension is 18 kg (40 lb) lighter than leaf springs for better articulation and help with load levelling.

## THE BED THAT BACKS YOUR

# HARD WORK AND HUSTLE



## MAKE EVERY JOB EASIER

#### **MULTIFUNCTION TAILGATE**

It's tradition with a twist. This is the tailgate that delivers split-door flexibility. The 60/40-split, swing-away doors give quick access to the cargo bed without having to lean over a traditional tailgate—even while trailering. When the job calls for it, the multifunction tailgate provides a traditional tailgate that easily handles up to 907 kg (2,000 lb). Available.



#### SHEETS FIT

The RamBox® Cargo Management System offers extra storage, while the bed still accommodates standard 4x8-foot sheets of building materials. Available.



#### **POWER-RELEASE TAILGATE**

The available power-release tailgate feature lets you open the standard damped tailgate with the push of a button on the overhead console or from the key fob.



Controlled by a switch or activated when the unlock button on the key fob is pushed. Available.




#### **BED UTILITY GROUP**

Offers a bed divider, a cargo rail system with four adjustable tie-down loops and a deployable bed step. Includes spray-in bedliner on select models. Available.



#### STEEL DEPLOYABLE BED STEP

Foot-controlled for use or to tuck it back under the bed. Available.









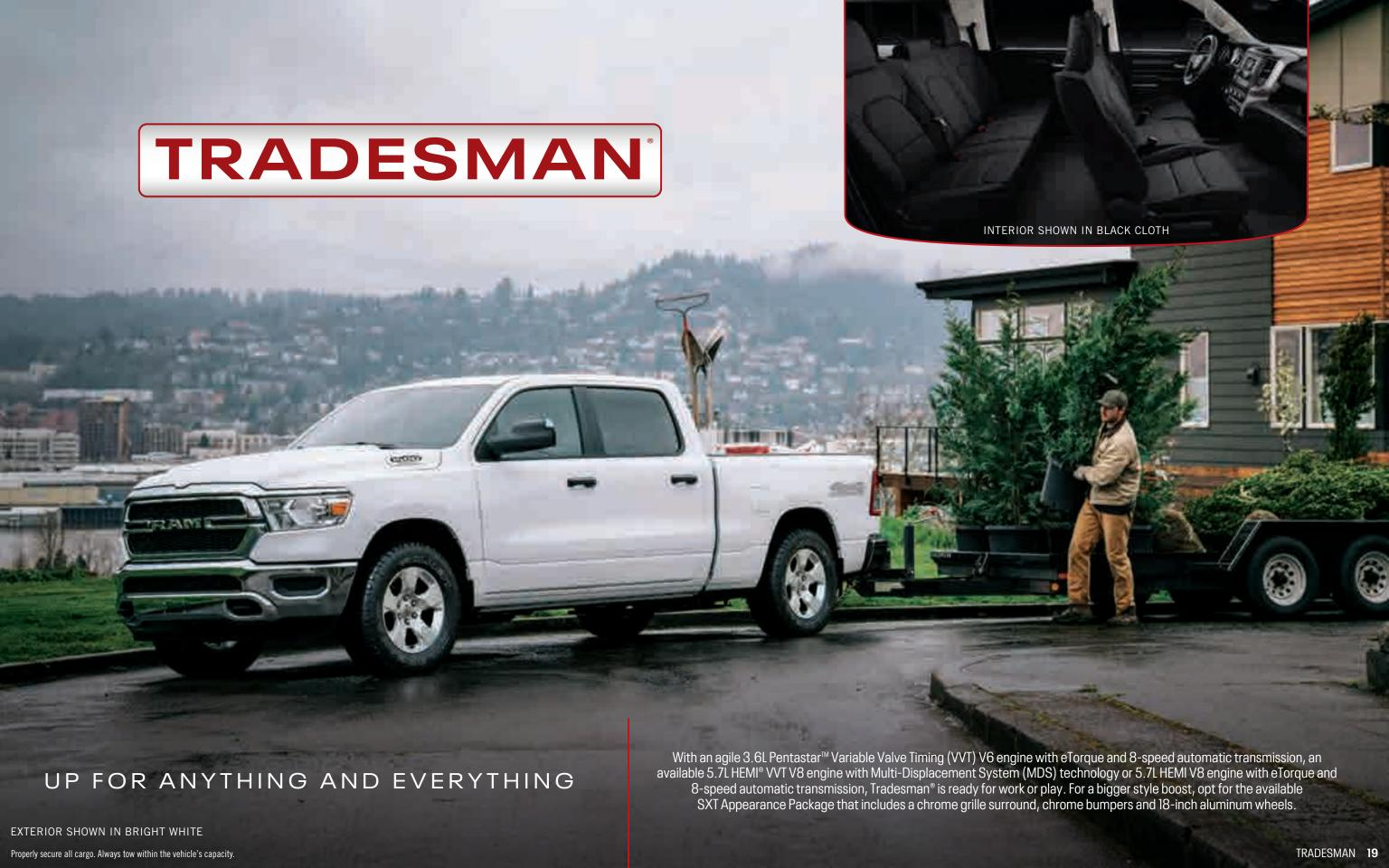
115-VOLT POWER OUTLET



**DRAINABLE STORAGE** 

# RAMBOX° CARGO MANAGEMENT SYSTEM





### TRADESMAN®

#### **BUILD & PRICE**



#### **POWERTRAIN**

- 3.6L Pentastar™ Variable Valve Timing (VVT) V6 with eTorque and 8-speed automatic
- 5.7L HEMI® VVT V8 with Multi-Displacement System (MDS) technology and 8-speed automatic
- 5.7L HEMI V8 with eTorque

#### **INTERIORS**



Vinyl
Diesel Grey/Black with
Diesel Grey accent stitching

Standard



Cloth
Black with Medium Greystone
accent stitching

Available

18-inch

(WBB)

aluminum

Included with SXT

Appearance Package

#### **WHEELS**



18-inch steel-painted aluminum Standard (WBF)



#### APPEARANCE PACKAGE



#### **SXT Appearance Package**

Includes cloth bench seats, carpet floor covering, front and rear carpet floor mats, power-sliding rear window, chrome grille surround, bright front and rear bumpers, SiriusXM with 6-month trial subscription<sup>7</sup> and 18-inch aluminum wheels

#### STANDARD FEATURES INCLUDE:

#### INTERIOR AMENITIES

3.5-inch colour Electronic Vehicle Information Centre (EVIC)

4-way adjustable front headrests

4-way driver and front-passenger manual-adjust seats

12-volt auxiliary power outlet

Air conditioning

Black vinyl floor covering

Cruise control

Hands-free communication<sup>21</sup> with wireless streaming audio

Heavy-duty vinyl 40/20/40-split front bench seat

Map/courtesy lamp and rear dome lamp

Media Hub with 2 USB ports and auxiliary audio input jack

Overhead console

#### **EXTERIOR AMENITIES**

18-inch steel-painted aluminum wheels with 275/65R18 BSW

All-Season tires

Automatic quad-halogen headlamps

Black grille, door handles and front/rear bumpers

Black, power, manual-folding, heated mirrors

#### **CAPABILITY & FUNCTIONALITY**

3.21 axle ratio

7-pin wiring harness

Active front air dam

Active grille shutters

#### **SAFETY & SECURITY**

4-wheel disc antilock brakes with Brake Assist<sup>18</sup>

6 air bags, on cluding advanced multistage front, supplemental front-seat side-mounted and side-curtain

730-amp maintenance-free battery

Cargo tie-down loops

Electronic parking brake

ParkView® Rear Back-Up Camera<sup>18</sup>

Power door locks and front windows with 1-touch up-and-down

Push-button start

Rearview day/night mirror

Remote keyless entry

Remote USB ports for charging

Rotary dial E-shifter

Ram Connect with 3-month trial subscription<sup>1</sup>

Tilt/telescoping steering column

Uconnect® 3 multimedia centre with 5-inch touchscreen and

6 speakers

Cargo lamp
Damped tailgate
Incandescent taillamps

Trailer light hitch lamp

Electronic shift-on-the-fly part-time transfer case (4x4 only)

Front/rear stabilizer bar

Heavy-duty front/rear shock absorbers Multilink coil spring rear suspension

Electronic Stability Control (ESC)<sup>22</sup> with Ready Alert Braking, Rain Brake Support, Hill Start Assist, Traction Control, Electronic Roll Mitigation and Trailer Sway Control

Engine block heater

Full-size temporary-use spare tire

Rear-Seat Reminder Alert

Tire Pressure Monitoring System

Tire-fill alert

#### **OPTIONAL EQUIPMENT**

3.55 Rear Axle Ratio

3.92 Rear Axle Ratio

Antispin Differential Rear Axle

Bed Utility Group

Class IV Hitch Receiver

eLocker Electronic-Locking Rear Differential

Level 1 Safety Group

Mopar® Front and Rear Rubber Floor Mats

Off-Road Group (4x4 only)
Protection Group (4x4 only)
Rear Wheelhouse Liners
SXT Appearance Package

Tradesman Level 1 Equipment Group

Trailer Brake Control Trailer Tow Group

Tri-Fold Tonneau Cover





#### **BUILD & PRICE**



#### **POWERTRAIN**

- 3.6L Pentastar<sup>™</sup> Variable Valve Timing (VVT) V6 with eTorque and 8-speed automatic
- 5.7L HEMI® VVT V8 with Multi-Displacement System (MDS) technology and 8-speed automatic
- 5.7L HEMI V8 with eTorque

#### STANDARD FEATURES INCLUDE SELECT TRADESMAN® FEATURES PLUS:

18-inch aluminum wheels with 275/65R18 BSW All-Season tires Big Horn badge

Carpet floor covering

Chrome front/rear bumpers and grille Cloth 40/20/40-split front bench seat

Door trim panel with map pocket

Front and rear floor mats Front centre-seat cushion storage Front seatback map pockets Leather-wrapped steering wheel with audio controls

#### **OPTIONAL EQUIPMENT**

3.55 Rear Axle Ratio

3.92 Rear Axle Ratio

10 Amplified Speakers, including a Subwoofer

20-inch Chrome-Clad Aluminum Wheels Antispin Differential Rear Axle

BackCountry Package (4x4 only)

Bed Utility Group

Big Horn Level 1 Equipment Group

Big Horn Level 2 Equipment Group

Blind-Spot Monitoring with Rear Cross-Path and Trailer Detection<sup>18</sup>

Dual-Pane Panoramic Sunroof (Crew Cab only)

Level 1 Safety Group

Mopar® Front and Rear Rubber Floor Mats

Off-Road Group (4x4 only)

Park-Sense® Front and Rear Park Assist<sup>18</sup>

Protection Group (4x4 only)

Rear Wheelhouse Liners

Technology Group

Trailer Brake Control

Trailer Tow Group

Tri-Fold Tonneau Cover

Uconnect® 5 NAV2 Multimedia Centre with 8.4-inch Touchscreen

Wheel-to-Wheel Side Steps

#### **INTERIORS**



Cloth Diesel Grey/Black with Diesel Grey accent stitching Standard



Cloth **Black with Medium Greystone** accent stitching Available

#### **WHEELS**



18-inch aluminum Standard (WBB)



18-inch Black-painted aluminum Available with BackCountry Package (WBP)



20-inch chrome-clad aluminum Available



20-inch premium chrome-clad aluminum Available (WRD)

#### APPEARANCE PACKAGE



#### **BackCountry Package**

Includes rear locking axle, off-road decals, tonneau cover, tow hooks, cloth low-back bucket vinyl/cloth seats, dual exhaust with Black tips, skid plates (fuel tank, transfer case, front suspension and steering gear), Mopar Bed Step, Mopar Front and Rear Rubber Floor Mats, Off-Road Pages, 7-inch cluster, Black Ram grille, Black headlamp bezel, Black Mopar Tubular Side Steps, raised ride height, heavy-duty shocks and 18-inch Black-painted aluminum wheels with Falken® Off-Road tires





## SPORT

#### **BUILD & PRICE**



#### **POWERTRAIN**

5.7L HEMI® Variable Valve Timing (VVT) V8 with Multi-Displacement System (MDS) technology and 8-speed automatic with E-shifter

5.7L HEMI V8 with eTorque

#### **INTERIORS**



Vinyl with cloth inserts Black/Medium Greystone with Medium Greystone accent stitching

Standard



Leather-faced with perforated inserts Black with Medium Greystone accent stitching

Available

#### **WHEELS**



**20-inch Black aluminum**Standard
(WRP)



**22-inch Black-painted aluminum**Included with Night Edition
(WPH)

#### STANDARD FEATURES INCLUDE SELECT BIG HORN® FEATURES PLUS:

10 amplified speakers, including a subwoofer

12-inch full-colour customizable in-cluster display centre

20-inch Black aluminum wheels with 275/55R20 Outlined White Lettering (OWL) All-Season tires

115-volt auxiliary power outlet

Android Auto<sup>TM4</sup>

Apple CarPlav<sup>4</sup>

Auto-dimming rearview mirror

Black badging

Body-colour front/rear bumper, grille, door handles and mirrors

Cloth/vinyl low-back front bucket seats

Deluxe door trim panel

Forward Collision Warning with Active Braking<sup>18</sup>

Full-length floor console Heated front seats SiriusXM with 360L with 6-month trial subscription<sup>7</sup> Sport badge

LED fog lamps

LED taillamps

Sun visors with illuminated vanity mirrors

Connected Traffic and Travel Services

Uconnect® 5 NAV2 multimedia centre with 12-inch touchscreen

Power 12-way driver's seat, including 4-way lumbar adjust

Universal Garage Door Opener<sup>23</sup>

Heated, perforated steering wheel

LED dome lamp and glove box lamp

LED headlamps with Black bezels

Power-adjustable pedals

Rear window defroster

Premium overhead console

#### **OPTIONAL EQUIPMENT**

3.92 Rear Axle Ratio

Active-Level™ Four-Corner Air Suspension System

Advanced Safety Group

Antispin Differential Rear Axle

**Bed Utility Group** 

Black Tubular Side Steps

Blind-Spot Monitoring with Rear Cross-Path and Trailer Detection<sup>18</sup>

Class IV Hitch Receiver

Comfort and Convenience Group

**Dual-Pane Panoramic Sunroof** 

GT Model Package

Leather-Faced Bucket Seats

Mopar® Front and Rear Rubber Floor Mats

Night Edition

Park-Sense® Front and Rear Park Assist<sup>18</sup>

Power Side Steps

Sport Level 2 Equipment Group

Sport Performance Hood

Spray-In Bedliner

**Technology Group** 

Trailer Brake Control

Trailer Tow Group

Tri-Fold Tonneau Cover

#### **APPEARANCE PACKAGES**



**Night Edition**Includes 22-inch Black-painted aluminum wheels and Gloss Black grille with Black surround



#### GT Model

Includes Performance Pages, unique GT interior, unique leather/vinyl Sport bucket seats, 3.92 rear axle, leather-wrapped shifter, Sport performance hood, GT decal, passive cold air exhaust, steering wheel-mounted paddle shifters, Mopar Cold Air Intake, Mopar Off-Road Truck Floor Mats and 5.7L HEMI V8 with eTorque





#### **BUILD & PRICE**



#### **POWERTRAIN**

5.7L HEMI® Variable Valve Timing (VVT) V8 with Multi-Displacement System (MDS) technology and 8-speed automatic with E-shifter

5.7L HEMI V8 with eTorque

#### **INTERIORS**



Vinyl with cloth-embossed inserts Black/Dark Ruby Red with Medium Grevstone/Ruby Red accent stitching and embroidered Rebel logo

Standard



Leather-faced **Black with Medium** Greystone accent stitching and embroidered Rebel logo Available

#### **WHEELS**



18-inch Mid-Gloss Blackpainted aluminum Standard (WBJ)



18-inch Gloss Blackpainted aluminum Included with Night Edition (WBS)

#### STANDARD FEATURES INCLUDE SELECT BIG HORN® FEATURES PLUS:

3.92 rear axle ratio

12-inch Rebel themed full-colour customizable in-cluster

18-inch Mid-Gloss Black-painted aluminum wheels with LT275/70R18E Outlined White Lettering (OWL) All-Terrain tires

115-volt auxiliary power outlet

Black badging

Black door handles

Black grille

Black lower two-tone paint and fender flares

Black powder-coated front and rear bumpers

Black RAM tailgate badge

Electronic shift-on-the-fly part-time transfer case

eLocker electronic-locking rear differential

Forward Collision Warning with Active Braking<sup>18</sup>

Front/rear Bilstein® performance-tuned shock absorbers

Full-length centre console

Glove box lamp

High-durability technical grain vinyl front bucket seats with cloth-embossed tire-tread inserts

Hill Descent Control

LED fog lamps

LED headlamps with Black bezels

LED taillamps

Off-road rubber floor mats

Perforated steering wheel

Power 12-way driver's seat, including 4-way lumbar adjust

Rebel badge

Sirius XM with 360L with 6-month trial subscription<sup>7</sup>

Skid plates—Transfer case, steering system, front suspension and fuel tank

Sport performance hood

Tow hooks

Uconnect® 5 NAV<sup>2</sup> multimedia centre with 8.4-inch touchscreen

#### **OPTIONAL EQUIPMENT**

Active-Level<sup>™</sup> Four-Corner Air Suspension System

Advanced Safety Group

**Bed Utility Group** 

Black Tubular Side Steps

Blind-Spot Monitoring with Rear Cross-Path and Trailer Detection<sup>18</sup>

Comfort and Convenience Group

Dual-Pane Panoramic Sunroof (Crew Cab only)

Electronic Shift-on-Demand Transfer Case

GT Model

Monotone Paint

Multifunction Tailgate

Night Edition

Park-Sense® Front and Rear Park Assist<sup>18</sup>

Power-Sliding Rear Window

RamBox® Cargo Management System (5'7" box only)

Rebel Bodyside Graphics

Rebel Hood Decal

Rebel Level 1 Equipment Group

Rebel Level 2 Equipment Group

Spray-In Bedliner

Technology Group

Trailer Brake Control

Trailer Surround View Camera System<sup>17</sup>

Trailer Tow Group

Tri-Fold Tonneau Cover

#### **APPEARANCE PACKAGES**



**Monotone Paint** Deletes Black Lower Two-Tone Paint



**Night Edition** 

Includes 18-inch Gloss Black-painted aluminum wheels, Black front bumper with Black skid plate and Black grille with Black RAM grille badge



**GT Model** 

Includes Performance Pages, unique GT interior, unique leather/vinyl Sport bucket seats, 3.92 rear axle, leather-wrapped shifter, Sport performance hood, GT decal, passive cold air exhaust, steering wheel-mounted paddle shifters, Mopar® Cold Air Intake, Mopar Off-Road Truck Floor Mats and 5.7L HEMI V8 with eTorque



## LARAMIE°

#### **BUILD & PRICE**



#### **POWERTRAIN**

5.7L HEMI® Variable Valve Timing (VVT) V8 with Multi-Displacement System (MDS) technology and 8-speed automatic with E-shifter

5.7L HEMI V8 with MDS technology, eTorque and 8-speed automatic

#### **INTERIOR**



Leather-faced with perforated inserts **Black with Medium Greystone** accent stitching

#### **WHEELS**



18-inch aluminum Standard (WBC)



Standard

20-inch polished aluminum Available (WRB)



20-inch aluminum Included with Sport Appearance Package (WRJ)



22-inch Black-painted aluminum Included with Night Edition (WPH)

#### STANDARD FEATURES INCLUDE SELECT BIG HORN® FEATURES PLUS:

10 amplified speakers, including a subwoofer Chrome badging 18-inch aluminum wheels with 275/65R18 BSW All-Season tires

115-volt auxiliary rear power outlet

Air conditioning with Dual-Zone Automatic Temperature Control

Body-colour fender flares

Chrome, auto-dimming, power-folding, heated mirrors with courtesy lamps, supplemental turn signals and memory Chrome front/rear bumpers, grille and door handles

Chrome headlamp bezels

Front seatback map pockets Highline door trim panel

Keyless Enter 'n Go™ with proximity entry and push-button start

Laramie badge

Leather-faced 40/20/40-split front bench seat Power 12-way driver's and front-passenger seats, including 4-way lumbar adjust and driver's-seat memory

Rear window defroster Remote Start System

Security alarm<sup>24</sup>

Ventilated front seats

#### **OPTIONAL EQUIPMENT**

3.92 Rear Axle Ratio 20-inch Polished Aluminum Wheels Active-Level<sup>™</sup> Four-Corner Air Suspension System Advanced Safety Group Antispin Differential Rear Axle Bed Utility Group

Chrome Wheel-to-Wheel Side Steps Class IV Hitch Receiver

**Dual-Pane Panoramic Sunroof** 

eLocker Electronic-Locking Rear Differential GT Model

Laramie Level 1 Equipment Group Laramie Level 2 Equipment Group

Leather-Faced Front Bucket Seats

Mopar® Front and Rear Rubber Floor Mats Multifunction Tailgate

Night Edition Off-Road Group Power Side Steps

RamBox® Cargo Management System

Rear Wheelhouse Liners

Sport Appearance Package

**Technology Group** Trailer Brake Control

Trailer Surround View Camera System<sup>17</sup>

Trailer Tow Group

Tri-Fold Tonneau Cover

#### **APPEARANCE PACKAGES**



Includes monotone paint, Sport performance hood, body-colour grille surround, body-colour bumpers, body-colour door handles/ mirrors, Black leather-faced interior, front bucket seats with centre console and 20-inch polished aluminum wheels



Includes 22-inch Black-painted aluminum wheels, Black badging, Black grille with Black surround, Black headlamp bezels, Black tubular side steps, body-colour door handles/mirrors, bodycolour bumpers, Black leather-faced interior, bucket seats, dual

Black exhaust tips and Sport performance hood



#### GT Model

Includes Performance Pages, unique GT interior, unique leather/vinyl Sport bucket seats, 3.92 rear axle, leather-wrapped shifter, Sport performance hood, GT decal, passive cold air exhaust, steering wheel-mounted paddle shifters, Mopar Cold Air Intake and Mopar Off-Road Truck Floor Mats



## LIMITED LONGHORN™

#### **BUILD & PRICE**



#### **POWERTRAIN**

5.7L HEMI® Variable Valve Timing (VVT) V8 with Multi-Displacement System (MDS) technology and 8-speed automatic

5.7L HEMI V8 with MDS technology, eTorque and 8-speed automatic

#### **INTERIOR**



Premium leather with perforated inserts Cattle Tan/Black with Cattle Tan accent stitching and piping

Standard

#### **WHEELS**



20-inch polished aluminum Standard with monotone paint (WRU)



22-inch polished aluminum Available with monotone paint (WPZ)

#### STANDARD FEATURES INCLUDE SELECT LARAMIE® FEATURES PLUS:

12-inch full-colour customizable in-cluster display centre 20-inch polished aluminum wheels with 275/55R20 BSW

All-Season tires

Auto High-Beam Headlamp Control

Bi-functional LED halogen projector headlamps

Chrome tow hooks

Chrome wheel-to-wheel side steps

Full-leather high-back front bucket seats with full-length premium

floor console

Heated second-row seats

Limited Longhorn badge

Luxury front and rear floor mats

Park-Sense® Front and Rear Park Assist®

Pickup box lighting

Premium door trim panel

Rain-sensing windshield wipers

Rear underseat storage

Rear wheelhouse liners

Reclining rear seat

Remote tailgate release

Uconnect® 5 NAV<sup>2</sup> multimedia centre with 12-inch touchscreen

#### **OPTIONAL EQUIPMENT**

3.92 Rear Axle Ratio

22-inch Polished Aluminum Wheels

Active-Level<sup>™</sup> Four-Corner Air Suspension System

Antispin Differential Rear Axle

Bed Utility Group

Body-Colour Bumper Group

Class IV Hitch Receiver

Dual-Pane Panoramic Sunroof

eLocker Electronic-Locking Rear Differential

Limited Longhorn Level 1 Equipment Group

Multifunction Tailgate

Off-Road Group

Trailer Brake Control

Trailer Surround View Camera System<sup>17</sup>

Trailer Tow Group

Tri-Fold Tonneau Cover

#### **APPEARANCE PACKAGE**



**Body-Colour Bumper Group** Includes front and rear body-colour bumpers







#### **BUILD & PRICE**



#### **POWERTRAIN**

- 5.7L HEMI® Variable Valve Timing (VVT) V8 with Multi-Displacement System (MDS) technology and 8-speed automatic
- 5.7L HEMI V8 with MDS technology, eTorque and 8-speed automatic

#### **INTERIORS**



Premium leather with perforated inserts Black with Medium Greystone accent stitching and piping Standard



Premium leather quilted bucket Sea Salt / Indigo

Included with Elite Package

#### **WHEELS**



**20-inch**polished aluminum
Standard
(WRU)



**22-inch**polished aluminum
Available
(WPZ)



22-inch
Black-painted aluminum
Included with Night Edition
(WP9)

#### STANDARD FEATURES INCLUDE SELECT LIMITED LONGHORN™ FEATURES PLUS:

20-inch polished aluminum wheels
Active-Level™ Four-Corner Air Suspension System
Blind-Spot Monitoring with Rear Cross-Path and Trailer Detection¹8
Chrome bodyside moulding
Limited badge

Limited tailgate appliqué Luxury door trim panel Luxury full-leather high-back front bucket seats Wireless charging pad

#### **OPTIONAL EQUIPMENT**

3.92 Rear Axle Ratio
22-inch Polished Aluminum Wheels
Antispin Differential Rear Axle
Bed Utility Group
Body-Colour Bumper Group
Class IV Hitch Receiver
Dual-Pane Panoramic Sunroof
Elite Package
eLocker Electronic-Locking Rear Differential

Limited Level 1 Equipment Group
Multifunction Tailgate
Night Edition
Off-Road Group
Trailer Brake Control
Trailer Surround View Camera System<sup>17</sup>
Trailer Tow Group
Tri-Fold Tonneau Cover

#### **APPEARANCE PACKAGES**



**Body-Colour Bumper Group**Includes front and rear body-colour bumpers



**Night Edition** 

Includes 22-inch Black-painted aluminum wheels, Black dual exhaust tips, Black badges, Black headlamp bezels, body-colour door handles/mirrors, body-colour bumpers, Harman Kardon® 19-Speaker Audio System and tri-fold tonneau cover



Elite Package

Includes multifunction tailgate; spray-in bedliner; unique Indigo/ Sea Salt interior; quilted leather console and doors; suede headliner, visors and sunshade; Mopar® Bright Pedal Kit; and Harman Kardon 19-Speaker Audio System









#### **POWERTRAIN**

6.2L Supercharged HEMI® V8 with 8-speed automatic

#### **INTERIORS**



Premium leather with perforated inserts and suede bolsters

Black with Medium Greystone accent stitching and embroidered TRX logo

Standard



Premium leather with perforated inserts and suede bolsters

Black/Bright Ruby Red with Bright Ruby Red accent stitching and embroidered TRX logo

Available

#### **WHEELS**



**18-inch Black-painted aluminum**Standard
(WS4)



18-inch beadlock aluminum Available (WS1)

#### **AVAILABLE MOPAR® ACCESSORIES**



In addition to factory-installed options, Mopar offers a full menu of accessories for the 2024 Ram 1500 TRX. Shown here with available RamBar, TRX Box-Side Graphics and Off-Road Running Boards.

Learn more at MOPAR.COM

#### STANDARD FEATURES INCLUDE SELECT REBEL® FEATURES PLUS:

6-inch increased front and rear track

12-inch TRX specific full-colour customizable in-cluster

display centre

13-inch front suspension travel

14-inch rear suspension travel

18-inch Black-painted aluminum wheels

35-inch Goodyear® Wrangler Territory All-Terrain tires

60/40-split rear bench seat with fold-down console

Bilstein® Black Hawk® e2 adaptive shocks

Black exterior mirrors

Black, powder-coated front and rear bumpers

Centre-console-mounted floor shifter

Class IV hitch receiver

Dana® 60 rear axle

eLocker electronic-locking rear differential

Exterior LED marker lights

Forward Collision Warning with Active Braking<sup>18</sup>

Front and rear heavy-duty tow hooks

Front-door accent lighting

Full-length upgraded floor console

Full-time BorgWarner® transfer case

High-performance air induction system

Interior assist handles

Launch Control

Leather flat-bottom steering wheel

LED bed lighting

LED interior lighting

Luxury front-door trim panel

Performance drive modes

Premium leather front bucket seats

Premium LED adaptive headlamps, fog lamps and taillamps

Premium-wrapped instrument-panel bezel

Rain-sensing windshield wipers

Rear underseat storage compartment

Rear-door accent lighting

Remote Start System

Selec-Speed® Control

Skid plate underbody protection

T-case switch bank with Drive Select Mode and Launch Control

TRX specific grille with flow-through RAM lettering

TRX specific performance hood with functional air scoop and

heat extractors

TRX specific runner floor mats

Uconnect® Performance and Off-Road Pages

Widebody fenders, box sides and fender flares

#### **OPTIONAL EQUIPMENT**

18-inch Beadlock Aluminum Wheels 360° Surround View Camera System<sup>17</sup>

Advanced Safety Group

**Bed Utility Group** 

**Bed-Mounted Tire Carrier** 

Blind-Spot Monitoring with Rear Cross-Path and

Trailer Detection<sup>18</sup>

**Dual-Pane Panoramic Sunroof** 

Mopar Off-Road-Style Running Boards

Mopar Rock Rails

Park-Sense® Front and Rear Park Assist<sup>18</sup>

RamBar

Trailer Camera Wiring

Trailer Reverse Steering Control

Trailer Tow Group

Tri-Fold Tonneau Cover

TRX Exterior Graphics

TRX Hood Graphics

TRX Level 1 Equipment Group

TRX Level 2 Equipment Group

TRX Red Interior Accents

#### **RAM 1500 COLOURS/CONFIGURATIONS**





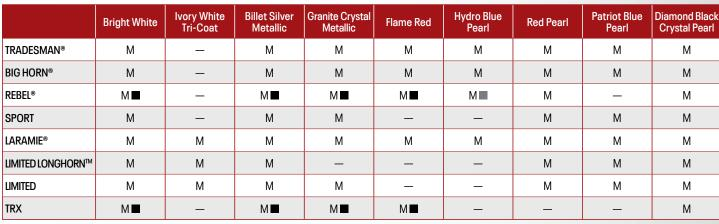


PAINT COLOURS AND TWO-TONE OPTIONS













M = Monotone Colour ■ = Diamond Black Crystal Pearl Lower Two-Tone ■ = Billet Silver Metallic Lower Two-Tone − = Not Available





Rebel shown in Flame Red with Diamond Black Crystal Pearl lower two-tone

**CONFIGURATIONS** 40/20/40-SPLIT BENCH SEAT QUAD CAB® **CREW CAB** 6'4" BOX **BUCKET SEATS** 5'7" BOX Α **CREW CAB** ALL CABS S N/A TRADESMAN Α **BIG HORN** Α Α CREW CAB ALL CABS Α N/A S N/A N/A REBEL S **CREW CAB** SPORT N/A S **CREW CAB CREW CAB** N/A S LARAMIE N/A S **CREW CAB CREW CAB** S Α LIMITED LONGHORN S **CREW CAB CREW CAB** N/A S N/A LIMITED N/A S **CREW CAB CREW CAB** N/A S TRX S S N/A CREW CAB N/A N/A

A = Available Configuration N/A = Not Available S = Standard Configuration

#### **MAXIMUM PAYLOAD CAPACITIES\***

| MAXIMOM PATEOAD GALAGITES                  |                   | QUAD CAB® PICKUP |           | CREW CAB PICKUP |           |       |           |  |
|--|-------------------|------------------|-----------|-----------------|-----------|-------|-----------|--|
|  |                   | 6' 4'            | 6' 4" BOX |                 | 5' 7" BOX |       | 6' 4" BOX |  |
|  | GVWR <sup>†</sup> | 4x2              | 4x4       | 4x2             | 4x4       | 4x2   | 4x4       |  |
|  | 6,010             | 1,230            |           |                 |           |       |           |  |
| 3.6L PENTASTAR™ V6                         | 6,800             |                  | 1,830     |                 |           |       |           |  |
| eTORQUE/8-SPEED AUTO                       | 6,900             |                  |           | 2,020           | 1,840     |       |           |  |
|  | 7,100             | 2,330            |           |                 |           |       |           |  |
| 5.7L HEMI® V8 eTORQUE/                     | 6,900             | 1,850            |           | 1,760           |           | 1,730 |           |  |
| 8-SPEED AUTO                               | 7,100             |                  | 1,860     |                 | 1,800     |       | 1,750     |  |
| 6.2L SUPERCHARGED HEMI V8/<br>8-SPEED AUTO | 7,800             |                  |           |                 | 1,360     |       |           |  |

<sup>\*</sup>When properly equipped, see retailer for details. †Assumes properly equipped vehicle and 150-lb allowance for driver. Additional options, equipment, passengers and cargo weight must be subtracted. See retailer for details.

#### **RAM 1500 EXTERIOR DIMENSIONS**

| QUAD CAB CREW CAB  |               |               |               |               |               |               |               |
|--|---------------|---------------|---------------|---------------|---------------|---------------|---------------|
|  | QUAD CAB      |               |               |               | 325/65R18     |               |               |
|  | 275/55        | R20 TIRE      |               | 275/55        | R20 TIRE      | O TIRE        |               |
| All dimensions are in millimetres (inches)                         | 2WD           | 4WD           | 2WD           |               | 4WD           |               | 4WD           |
| All dimensions are in millimetres (inches) unless otherwise noted. | 6' 4"         | BOX           | 5' 7" BOX     | 6' 4" BOX     | 5' 7" BOX     | 6' 4" BOX     | 5' 7" BOX     |
| WHEELBASE (NOMINAL)  | 3,569 (140.5) | 3,569 (140.5) | 3,672 (144.6) | 3,898 (153.5) | 3,672 (144.6) | 3,898 (153.5) | 3,687 (145.1) |
| TRACK, FRONT   | 1,741 (68.5)  | 1,741 (68.5)  | 1,741 (68.5)  | 1,741 (68.5)  | 1,741 (68.5)  | 1,741 (68.5)  | 1,889 (74.4)  |
| TRACK, REAR  | 1,729 (68.1)  | 1,729 (68.1)  | 1,729 (68.1)  | 1,729 (68.1)  | 1,729 (68.1)  | 1,729 (68.1)  | 1,880 (74.0)  |
| OVERALL LENGTH   | 5,814 (228.9) | 5,814 (228.9) | 5,916 (232.9) | 6,142 (241.8) | 5,916 (232.9) | 6,142 (241.8) | 5,936 (233.7) |
| OVERALL WIDTH  | 2,084 (82.1)  | 2,084 (82.1)  | 2,084 (82.1)  | 2,084 (82.1)  | 2,084 (82.1)  | 2,084 (82.1)  | 2,235 (88.0)  |
| OVERALL HEIGHT   | 1,971 (77.6)  | 1,973 (77.7)  | 1,968 (77.5)  | 1,966 (77.4)  | 1,971 (77.6)  | 1,968 (77.5)  | 2,088 (82.2)  |
| GROUND CLEARANCE   |               |               |               |               |               |               |               |
| FRONT AXLE   | 199 (7.8)     | 208 (8.2)     | 199 (7.8)     | 199 (7.8)     | 209 (8.2)     | 207 (8.1)     | 237.8 (9.4)   |
| REAR AXLE  | 221 (8.7)     | 221 (8.7)     | 220 (8.6)     | 220 (8.7)     | 220 (8.7)     | 220 (8.6)     | 202.6 (8.0)   |
| OPEN TAILGATE TO GROUND  | 979 (34.6)    | 875 (34.4)    | 877 (34.5)    | 875 (34.4)    | 872 (34.3)    | 871 (34.3)    | 968 (38.1)    |
| PICKUP BODY HEIGHT   | 545 (21.4)    | 545 (21.4)    | 543 (21.4)    | 545 (21.4)    | 543 (21.4)    | 545 (21.4)    | 543 (21.4)    |
| APPROACH ANGLE, DEGREES  | 18.1          | 18.9          | 18.0          | 18.1          | 19.0          | 18.9          | 30.4          |
| DEPARTURE ANGLE, DEGREES   | 25.2          | 25.0          | 25.1          | 25.0          | 24.9          | 24.9          | 25.2          |
| RAMP BREAKOVER ANGLE<br>WITHOUT SKID PLATE, DEGREES                | 19.5          | 19.9          | 19.0          | 18.4          | 19.5          | 18.7          |               |
| RAMP BREAKOVER ANGLE<br>WITH SKID PLATE, DEGREES                   |               | 17.8          |               |               | 17.5          | 16.7          | 21.8          |
| GROUND CLEARANCE<br>WITHOUT SKID PLATE                             | 213 (8.4)     | 221 (8.7)     | 211 (8.3)     | 212 (8.3)     | 222 (8.7)     | 220 (8.6)     |               |
| GROUND CLEARANCE<br>WITH SKID PLATE                                |               | 208 (8.2)     |               |               | 209 (8.2)     | 207 (8.1)     | 300 (11.8)    |

#### MAXIMUM LOADED TRAILER WEIGHT\*

|  |               | QUAD CAB PICKUP   |        | CREW CAB PICKUP |        |          |        |        |  |
|--|---------------|-------------------|--------|-----------------|--------|----------|--------|--------|--|
|  |               |                   | 6' 4"  | 6' 4" BOX 5' 7  |        | "BOX 6'4 |        | 4" BOX |  |
|  | AXLE<br>RATIO | GCWR <sup>†</sup> | 4x2    | 4x4             | 4x2    | 4x4      | 4x2    | 4x4    |  |
| 3.6L PENTASTAR V6 eTORQUE/                 | 3.21          | 11,900            | 6,750  | 6,530           | 6,620  | 6,430    |        |        |  |
| 8-SPEED AUTO                               | 3.55          | 12,900            | 7,740  | 7,530           | 7,620  | 7,430    |        |        |  |
| 5.7L HEMI V8 eTORQUE/8-<br>SPEED AUTO      | 3.21          | 13,900            | 8,420  | 8,220           | 8,300  | 8,140    | 8,310  | 8,020  |  |
|  | 3.92          | 17,000            | 11,520 | 11,320          | 11,400 | 11,240   | 11,410 | 11,120 |  |
| SI LLD AUTO                                | 3.92          | 18,350            | 12,750 |                 |        |          |        |        |  |
| 6.2L SUPERCHARGED HEMI V8/<br>8-SPEED AUTO | 3.55          | 15,160            |        |                 |        | 8,100    |        |        |  |

#### **RAM 1500 INTERIOR DIMENSIONS**

| All dimensions are in millimetres (inches) unless otherwise noted. | QUAD CAB     | CREW CAB     |
|--|--------------|--------------|
| FRONT  |              |              |
| HEADROOM   | 1,038 (40.9) | 1,038 (40.9) |
| LEGROOM  | 1,040 (40.9) | 1,040 (40.9) |
| SHOULDER ROOM  | 1,676 (66.0) | 1,676 (66.0) |
| HIP ROOM   | 1,610 (63.4) | 1,610 (63.4) |
| SEAT TRAVEL  | 220 (8.7)    | 220 (8.7)    |
| REAR   |              |              |
| HEADROOM   | 995 (39.2)   | 1,011 (39.8) |
| LEGROOM  | 903 (35.6)   | 1,147 (45.2) |
| SHOULDER ROOM  | 1,668 (65.7) | 1,670 (65.7) |
| HIP ROOM   | 1,610 (63.4) | 1,611 (63.4) |
| INTERIOR VOLUME  |              |              |
| FRONT, cu m (cu ft)  | 1.8 (63.9)   | 1.8 (63.9)   |
| REAR, cu m (cu ft)   | 1.5 (53.3)   | 1.9 (68.5)   |

#### **RAM 1500 CARGO BOX DIMENSIONS**

| All dimensions are in millimetres (inches)                         | BOX SIZE     |              |  |  |  |
|--|--------------|--------------|--|--|--|
| All dimensions are in millimetres (inches) unless otherwise noted. | 5' 7"        | 6' 4"        |  |  |  |
| SAE VOLUME, cu m (cu ft)   | 1.5 (53.9)   | 1.7 (61.5)   |  |  |  |
| LENGTH AT FLOOR,<br>TAILGATE CLOSED                                | 1,711 (67.4) | 1,937 (76.3) |  |  |  |
| CARGO WIDTH  | 1,687 (66.4) | 1,687 (66.4) |  |  |  |
| DISTANCE BETWEEN WHEELHOUSINGS                                     | 1,295 (51.0) | 1,295 (51.0) |  |  |  |
| DEPTH  | 543 (21.4)   | 545 (21.5)   |  |  |  |
| TAILGATE OPENING WIDTH   | 1,525 (60.0) | 1,525 (60.0) |  |  |  |

Notes regarding the payload and towing charts above: numbers in **black boxes** reflect max ratings. 1. Payload and Max Trailer Weights are ESTIMATED values. 2. All weights are shown in 1b unless otherwise stated. 3. Payload and Max Trailer Weight values are rounded to the nearest 10 lb. 4. Payload = GVWR — Base Weight. 5. Trailer Weight Rating (TWR) and Tow Vehicle Trailering Weight are calculated as specified in SAE J2807. Passenger Weight = 300 lb. Options Weight is option content above 33 percent of sales volume. Trailer Equipment Weight = Class IV Hitch Receiver is 11.1 lb (if not already included in Options Weight). Trailer Hitch is 10 lb if TWR is less than or equal to 5,000 lb, and 65 lb if TWR is greater than 5,000 lb. 6. Payload and Trailer Weight Rating are mutually exclusive. 7. GAWRs, GVWRs and GCWRs should never be exceeded. 8. The recommended tongue weight for a conventional hitch is 10 necent of the gross trailer weight. The maximum tongue weight for hitch is 10 percent of the gross trailer weight. The maximum tongue weight for Class IV hitch receiver is limited to 1,100 lb. 9. Weight-Distributing Hitch is recommended for trailers over 5,000 lb.

For more specifications, visit RAMTRUCK.CA



RAMTRUCK.CA







